
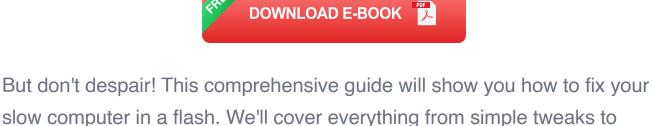
Fix Your Slow Computer in Flash: The Ultimate Guide to Speeding Up Your PC

Is your computer running slower than a snail? Do you spend more time waiting for your PC to load than actually using it? If so, you're not alone. Millions of people around the world are struggling with slow computers, and it can be a major source of frustration.



Fix Your Slow	Computer: in a flash by Ian Kingsley	
🚖 🚖 🚖 🚖 4 out of 5		
Language	: English	
File size	: 485 KB	
Text-to-Speech	: Enabled	
Screen Reader	: Supported	
Enhanced typesetting : Enabled		
Print length	: 36 pages	
Lending	: Enabled	



advanced techniques, so you can get your PC back to lightning speed.

Chapter 1: Identifying the Problem

The first step to fixing a slow computer is to identify the problem. There are many potential causes of slow performance, so it's important to narrow down the possibilities.

Here are some common causes of slow computer performance:

- Too many programs running in the background
- A virus or malware infection
- A full hard drive
- Outdated drivers
- A slow processor or graphics card

Once you've identified the problem, you can start to take steps to fix it.

Chapter 2: Quick Fixes

If your computer is running slowly, there are a few quick fixes you can try before moving on to more advanced troubleshooting.

Here are some quick fixes for slow computer performance:

- Restart your computer
- Close any unnecessary programs
- Run a virus scan
- Clear your browser cache
- Update your drivers

If these quick fixes don't improve your computer's performance, you may need to move on to more advanced troubleshooting.

Chapter 3: Advanced Troubleshooting

If you've tried the quick fixes in Chapter 2 and your computer is still running slowly, you may need to move on to more advanced troubleshooting.

Here are some advanced troubleshooting tips:

- Check your hard drive for errors
- Defragment your hard drive
- Increase your virtual memory
- Reinstall your operating system

Advanced troubleshooting can be more complex, so it's important to follow the instructions carefully. If you're not comfortable performing these tasks yourself, you can always seek help from a qualified technician.

Chapter 4: Prevention


Once you've fixed your slow computer, it's important to take steps to prevent it from happening again.

Here are some tips to prevent slow computer performance:

- Keep your software up to date
- Install a good antivirus program
- Avoid downloading unnecessary programs
- Clean your registry regularly
- Back up your important data regularly

By following these tips, you can help prevent your slow computer from happening again.


If your computer is running slowly, don't despair! This comprehensive guide has shown you how to fix your slow computer in a flash. By following the tips in this guide, you can get your PC back to lightning speed and enjoy a faster, more productive computing experience.



Fix Your Slow Computer: in a flash by lan Kingsley


★ ★ ★ ★ ★ 4 ou	t of 5
Language	: English
File size	: 485 KB
Text-to-Speech	: Enabled
Screen Reader	: Supported
Enhanced typesetting	: Enabled
Print length	: 36 pages
Lending	: Enabled





Unleash Your Inner Artist: An Immersive Journey with "Drawing On The Artist Within"

Embark on an Artistic Odyssey to Discover Your Creative Potential In the realm of art, true mastery lies not solely in technical...



Easy Delicious Recipes To Heal The Immune System And Restore Overall Health For A Thriving, Energetic Life

: The Cornerstone of Immunity The human body is an intricate symphony of interconnected systems, each playing a vital role in maintaining our...