Ideas, Inspiration, and Practical Advice for Adding Wainscoting, Mantels, and Built-Ins

Adding wainscoting, mantels, and built-ins to your home can be a great way to add character, style, and function. But before you start any project, it's important to do your research and make sure you have all the information you need. That's where this article comes in.



Architectural Trim: Ideas, Inspiration and Practical Advice for Adding Wainscoting, Mantels, Built-Ins, Baseboards, Cornices, Castings and Columns to your ... Columns to Your House (Home Design Details) by Zi Wei

🚖 🚖 🌟 🔺 4 ou	t	of 5
Language	;	English
File size	;	8255 KB
Text-to-Speech	;	Enabled
Enhanced typesetting	;	Enabled
Print length	;	160 pages
Screen Reader	;	Supported



In this article, we'll provide you with everything you need to know about adding wainscoting, mantels, and built-ins to your home. We'll cover the different types of materials available, the pros and cons of each, and the steps involved in each project. We'll also provide you with plenty of ideas and inspiration to help you create the perfect look for your home.

Wainscoting

Wainscoting is a type of wall paneling that is typically made of wood. It is installed on the lower part of the wall, and it can be used to add character, style, and protection to the wall. Wainscoting is available in a variety of styles, from traditional to modern, and it can be painted or stained to match any décor.

There are many different types of wainscoting available, including:

- Board and batten
- Raised panel
- Beadboard
- Shiplap
- Tongue and groove

The type of wainscoting you choose will depend on the style of your home and your personal preferences. Once you have chosen a style, you will need to decide what material you want to use. Wainscoting can be made from a variety of materials, including:

- Wood
- MDF
- PVC

Wood is the most traditional material for wainscoting, and it is available in a wide variety of species and finishes. MDF is a less expensive option than wood, and it is also very durable. PVC is a waterproof material that is ideal for use in bathrooms and kitchens.

Once you have chosen a material, you will need to install the wainscoting. The installation process will vary depending on the type of wainscoting you have chosen. However, there are some general steps that you will need to follow.

- 1. Prepare the wall by removing any existing molding or trim.
- 2. Install the base molding.
- 3. Install the wainscoting panels.
- 4. Install the top molding.
- 5. Caulk and paint or stain the wainscoting.

Mantels

A mantel is a decorative shelf that is typically installed above a fireplace. Mantels can be made from a variety of materials, including wood, stone, marble, and tile. They can be simple or ornate, and they can be used to add a touch of elegance or style to any room.

There are many different types of mantels available, including:

- Traditional
- Modern
- Rustic
- Contemporary

The type of mantel you choose will depend on the style of your home and your personal preferences. Once you have chosen a style, you will need to

decide what material you want to use. Mantels can be made from a variety of materials, including:

- Wood
- Stone
- Marble
- Tile


Wood is the most common material for mantels, and it is available in a wide variety of species and finishes. Stone is a more durable material than wood, and it is also more resistant to heat. Marble is a luxurious material that is often used in traditional homes. Tile is a versatile material that can be used to create a variety of different looks.

Once you have chosen a material, you will need to install the mantel. The installation process will vary depending on the type of mantel you have chosen. However, there are some general steps that you will need to follow.

- 1. Prepare the wall by removing any existing molding or trim.
- 2. Install the mantel shelf.
- 3. Install the mantel surround.
- 4. Caulk and paint or stain the mantel.

Built-Ins


Built-ins are a great way to add storage and style to any



Architectural Trim: Ideas, Inspiration and Practical Advice for Adding Wainscoting, Mantels, Built-Ins, Baseboards, Cornices, Castings and Columns to your ... Columns to Your House (Home Design Details) by Zi Wei


🚖 🚖 🌟 🌟 🔺 4 ou	t	of 5
Language	;	English
File size	:	8255 KB
Text-to-Speech	;	Enabled
Enhanced typesetting	;	Enabled
Print length	;	160 pages
Screen Reader	;	Supported





Unleash Your Inner Artist: An Immersive Journey with "Drawing On The Artist Within"

Embark on an Artistic Odyssey to Discover Your Creative Potential In the realm of art, true mastery lies not solely in technical...



Easy Delicious Recipes To Heal The Immune System And Restore Overall Health For A Thriving, Energetic Life

: The Cornerstone of Immunity The human body is an intricate symphony of interconnected systems, each playing a vital role in maintaining our...